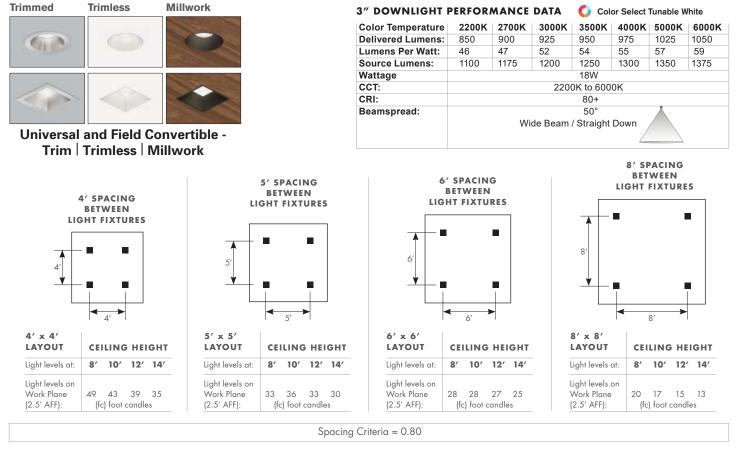


Recess 3 inch Color Select Tunable White Downlight

An elegant solution for a variety of applications. Featuring clean, architectural grade finishes and a smooth transition from cool white light to warm, the Recess 3 installs beautifully into all ceiling types, including drywall, stone, and wood and makes every space look its best.

- Ideal Applications: Small to Medium-Scaled Spaces
- Recommended for Ceiling Height: 8' 14'
- **Light Type:** Tunable White light from warm candlelight (2200K) to bright daylight (6000K)



Average light levels are provided in the tables above, for a range of lighting fixture layouts and ceiling heights. All illuminance values are reported in average footcandles (fc) and measured at the workplane, 30" above the floor.

For approximate light level recommendations, please refer to the IES guidelines shown below:

Workshop / Tools / Crafts: 40-100 fc	Kitchen: 30-50 fc
Board Games / Cards: 20-40 fc	Computer: 15-30 fc
Dining: 5-10 fc	Media: 2-20 fc

Reading: 20-50 fc Dressing: 10-30 fc Corridors / Circulation: 3-5 fc

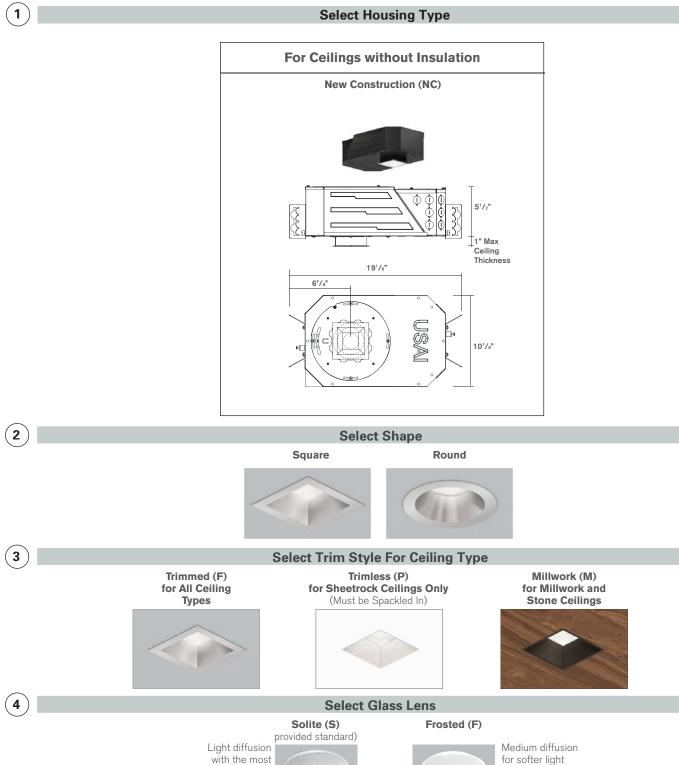
Page 1



www.savant.com savantsupport@savant.com 1-877-SAVANT5 (1-877-728-2685) ©2018. USAI, LLC. All rights reserved. All designs protected by copyright. Covered by US Patents. Patents pending.

USAI[®] Lighting







www.savant.com savantsupport@savant.com

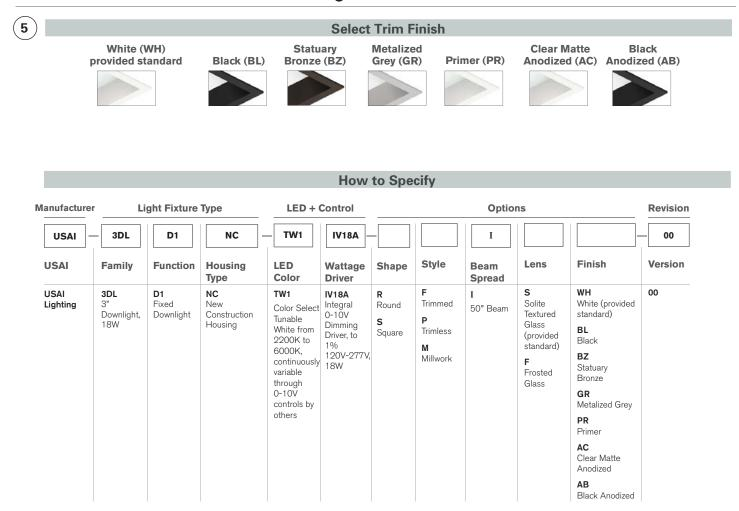
efficiency

1-877-SAVANT5 (1-877-728-2685)

output, approximately 12% less light output

© 2018. USAI, LLC. All rights reserved. All designs protected by copyright. Covered by US Patents. Patents pending.

Page 2





www.savant.com savantsupport@savant.com 1-877-SAVANT5 (1-877-728-2685) © 2018. USAI, LLC. All rights reserved. All designs protected by copyright. Covered by US Patents. Patents pending.



Page 3

RECESS 3 SPECIFICATIONS

FIELD REPLACEABLE LED LIGHT ENGINE

is serviceable through the aperture without tools. All USAI Lighting Color Select light engines feature industry leading color consistency.

FIELD REPLACEABLE DRIVER

Driver complies with IEEEC62.41 surge protection. Multiple dimming driver options are available; some on-time delay may be experienced, depending on control system used.

HOUSING:

Fabricated of 20 ga. galvanized steel with thru wire J-box, 4 in 4 out at min. 90°C, #12 AWG thru branch circuit wiring. IC-rated housings for use with 14W light engines only are rated for direct contact with insulation of R-42 or less.

MOUNTING:

Butterfly brackets and adjustable nailer bars with integral nails provided. Nailer bars are extendible from 14" to 24" centers.

CEILING CUT OUT:

Round: 3-1/2" Ø Square: 3-1/2" x 3-1/2"

LISTINGS:

Dry/Damp. Wet location option available with WH, BL, BZ, GR and PR trims only. NRTL/CSA-US tested to UL standards. IBEW union made.



NOTES:

- Not for use in corrosive environment.
- · Use of pressure washer voids warranty.

PHOTOMETRICS:

Consult factory or website for IES files. Tested in accordance with IESNA LM79.



www.savant.com savantsupport@savant.com 1-877-SAVANT5 (1-877-728-2685)

© 2018. USAI, LLC. All rights reserved. All designs protected by copyright. Covered by US Patents. Patents pending.

